Block Library

R-28T 28" (710mm) TOP

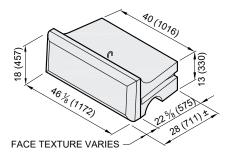
Face Texture: Cobble / Limestone
Block Weight: 1230 lb (557 kg)
Block Volume: 8.57 ft³ (0.243 m³)
Center of Gravity: 14.9" (378mm)

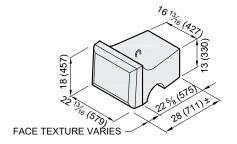
Kingstone / Ledgestone 1160 lb (530 kg) 8.07 ft³ (0.229 m³) 14.2" (362mm)

R-28HT 28" (710mm) HALF TOP

Face Texture: Cobble / Limestone
Block Weight: 570 lb (260 kg)
Block Volume: 4.01 ft³ (0.113 m³)
Center of Gravity: 15.3" (389 mm)

Kingstone / Ledgestone 540 lb (240 kg) 3.76 ft³ (0.106 m³) 14.7" (373 mm)





R-28M 28" (710mm) MIDDLE

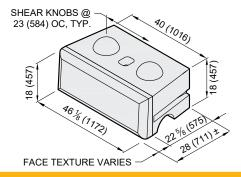
Face Texture: Cobble / Limestone
Block Weight: 1610 lb (730 kg)
Block Volume: 11.28 ft³ (0.319 m³)
Center of Gravity: 13.9" (354 mm)

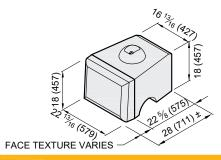
Kingstone / Ledgestone 1540 lb (700 kg) 10.78 ft³ (0.305 m³) 13.4" (340 mm)

R-28HM 28" (710mm) HALF MIDDLE

Face Texture: Cobble / Limestone
Block Weight: 750 lb (340 kg)
Block Volume: 5.23 ft³ (0.148 m³)
Center of Gravity: 14.3" (364 mm)

Kingstone / Ledgestone 710 lb (320 kg) 4.98 ft³ (0.141 m³) 13.8" (350 mm)





R-28B 28" (710mm) BOTTOM

Face Texture: Cot Block Weight: 174 Block Volume: 12. Center of Gravity: 14.

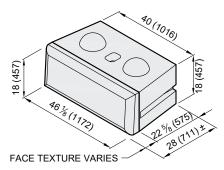
Cobble / Limestone 1740 lb (790 kg) 12.19 ft³ (0.345 m³) 14.0" (355 mm)

Kingstone / Ledgestone 1670 lb (760 kg) 11.70 ft³ (0.331 m³) 13.5" (343 mm)

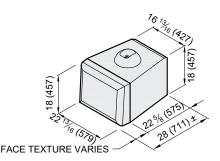
R-28HB 28" (710mm) HALF BOTTOM

Face Texture: Cobble / Limestone
Block Weight: 810 lb (370 kg)
Block Volume: 5.66 ft³ (0.160 m³)
Center of Gravity: 14.3" (364 mm)

Kingstone / Ledgestone 770 lb (350 kg) 5.41 ft³ (0.153 m³) 13.8" (352 mm)



- 1. Units for dimensions are inches (mm), typical unless noted otherwise.
- Block production varies with each licensed Redi-Rock manufacturer. Confirm availability before Specifying or Ordering.
- 3. Center of Gravity is measured from the back of block.
- 4. Actual block volumes and weights may vary.



- 5. Weights are based upon a concrete density of 143 lb/ft³ (2291kg/m³).
- 6. Half blocks contain a fork slot on only one side of the block.
- Interface Shear knobs are typically 10" (254mm) diameter by 4" (102mm) tall. Smaller knob diameters are available.

Block Library

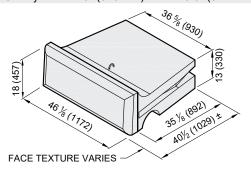
R-41T 41" (1030mm) TOP *

 Face Texture:
 Cobble / Limestone
 Kingstone / Ledgestone

 Block Weight:
 1750 lb (790 kg)
 1680 lb (760 kg)

 Block Volume:
 12.22 ft³ (0.346 m³)
 11.73 ft³ (0.332 m³)

 Center of Gravity:
 21.3" (540 mm)
 20.6" (522 mm)



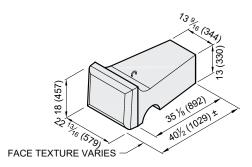
R-41HT 41" (1030mm) HALF TOP *

 Face Texture:
 Cobble / Limestone
 Kingstone / Ledgestone

 Block Weight:
 770 lb (350 kg)
 740 lb (330 kg)

 Block Volume:
 5.38 ft³ (0.15 m³)
 5.14 ft³ (0.15 m³)

 Center of Gravity:
 22.4" (568 mm)
 21.6" (550 mm)



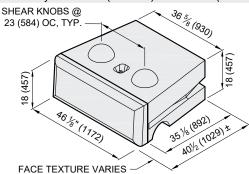
R-41M 41" (1030mm) MIDDLE

 Face Texture:
 Cobble / Limestone
 Kingstone / Ledgestone

 Block Weight:
 2310 lb (1050 kg)
 2240 lb (1020 kg)

 Block Volume:
 16.14 ft³ (0.457 m³)
 15.65 ft³ (0.443 m³)

 Center of Gravity:
 20.4" (518 mm)
 19.8" (504 mm)



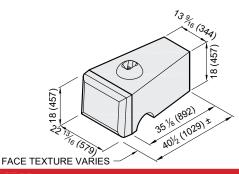
R-41HM 41" (1030mm) HALF MIDDLE

 Face Texture:
 Cobble / Limestone
 Kingstone / Ledgestone

 Block Weight:
 1020 lb (460 kg)
 990 lb (450 kg)

 Block Volume:
 7.14 ft³ (0.20 m³)
 6.90 ft³ (0.20 m³)

 Center of Gravity:
 21.4" (543 mm)
 20.8" (528 mm)



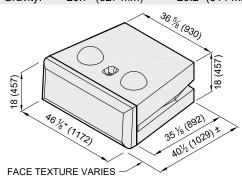
R-41B 41" (1030mm) BOTTOM

 Face Texture:
 Cobble / Limestone
 Kingstone / Ledgestone

 Block Weight:
 2440 lb (1110 kg)
 2370 lb (1070 kg)

 Block Volume:
 17.06 ft³ (0.483 m³)
 16.56 ft³ (0.469 m³)

 Center of Gravity:
 20.7" (527 mm)
 20.2" (514 mm)



- 1. Units for dimensions are inches (mm), typical unless noted otherwise.
- 2. Block production varies with each licensed Redi-Rock manufacturer. Confirm availability before Specifying or Ordering.
- 3. Center of Gravity is measured from the back of block.
- Actual block volumes and weights may vary.

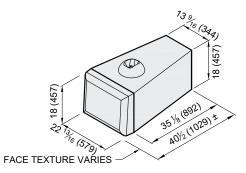
R-41HB 41" (1030mm) HALF BOTTOM

 Face Texture:
 Cobble / Limestone
 Kingstone / Ledgestone

 Block Weight:
 1080 lb (490 kg)
 1050 lb (480 kg)

 Block Volume:
 7.58 ft³ (0.21 m³)
 7.33 ft³ (0.21 m³)

 Center of Gravity:
 21.7" (551 mm)
 21.2" (538 mm)



- 5. Weights are based upon a concrete density of 143 lb/ft³ (2291kg/m³).
- 6. Half blocks contain a fork slot on only one side of the block.
- Interface Shear knobs are typically 10" (254mm) diameter by 4" (102mm) tall. Smaller knob diameters are available.
- * 41" (1030mm) Top blocks are not typical and used in limited applications.

Block Library

R-41HC 41" (1030mm) HOLLOW-CORE

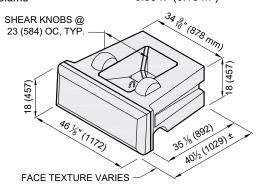
 Face Texture:
 Cobble / Limestone
 Kingstone / Ledgestone

 Block Weight:
 1,690 lb (780 kg)
 1,620 lb (735 kg)

 Block Volume:
 11.83 ft³ (0.33 m³)
 11.33 ft³ (0.32 m³)

 Center of Gravity:
 22.0" (558 mm)
 21.3" (540 mm)

Infill Volume 6.53 ft³ (0.18 m³)



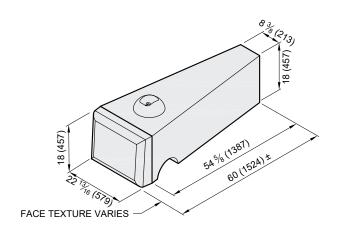
- 1. Units for dimensions are inches (mm), typical unless noted otherwise.
- 2. Block production varies with each licensed Redi-Rock manufacturer. Confirm availability before Specifying or Ordering.
- 3. Center of Gravity is measured from the back of block.
- 4. Actual block volumes and weights may vary.

- 5. Weights are based upon a concrete density of 143 lb/ft³ (2291kg/m³).
- 6. Half blocks contain a fork slot on only one side of the block.
- Interface Shear knobs are typically 10" (254mm) diameter by 4" (102mm) tall. Smaller knob diameters are available.

Block Library

R-60M 60" ((1520mm) MID	DLE
Face Texture:	Cobble / Limestone	Kingstone / Ledgestone
Block Weight:	3290 lb (1490 kg)	3220 lb (1460 kg)
Block Volume:	23.00 ft ³ (0.651 m ³)	22.49 ft ³ (0.637 m ³)
Center of Gravity:	31.0" (786 mm)	30.4" (772 mm)

R-60HM 60'	' (1520mm) H <i>A</i>	ALF MIDDLE
Face Texture:	Cobble / Limestone	Kingstone / Ledgestone
Block Weight:	1340 lb (610 kg)	1300 lb (590 kg)
Block Volume:	9.34 ft ³ (0.264 m ³)	9.09 ft ³ (0.258 m ³)
Center of Gravity:	33.7" (856 mm)	33.1" (840 mm)



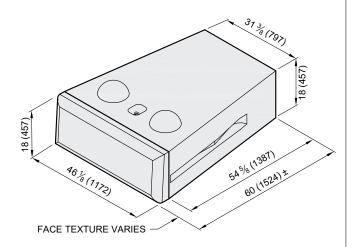
R-60B	60" ((1520mm)	BOTTOM

 Face Texture:
 Cobble / Limestone
 Kingstone / Ledgestone

 Block Weight:
 3420 lb (1550 kg)
 3350 lb (1520 kg)

 Block Volume:
 23.90 ft³ (0.677 m³)
 23.40 ft³ (0.663 m³)

 Center of Gravity:
 31.6" (802 mm)
 31.0" (788 mm)



R-60HB 60" (1520mm) HALF BOTTOM

 Face Texture:
 Cobble / Limestone
 Kingstone / Ledgestone

 Block Weight:
 1400 lb (630 kg)
 1360 lb (620 kg)

 Block Volume:
 9.77 ft³ (0.277 m³)
 9.52 ft³ (0.270 m³)

 Center of Gravity:
 34.3" (871 mm)
 33.7" (856 mm)

- FACE TEXTURE VARIES
- 1. Units for dimensions are inches (mm), typical unless noted otherwise.
- Block production varies with each licensed Redi-Rock manufacturer. Confirm availability before Specifying or Ordering.
- 3. Center of Gravity is measured from the back of block.
- 4. Actual block volumes and weights may vary.

- 5. Weights are based upon a concrete density of 143 lb/ft³ (2291kg/m³).
- 6. 60" (1520 mm) are typically used at the bottom of taller walls.
- 7. Half blocks contain a fork slot on only one side of the block.
- Interface Shear knobs are typically 10" (254mm) diameter by 4" (102mm) tall. Smaller knob diameters are available.

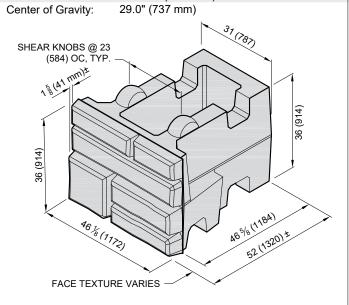
Face Texture:

Block Library

R-5236HC 52" (1320 mm) XL Holle

Ledgestone

Block Weight: 3330 lb (1510 kg)
Block Volume: 23.29 ft³ (0.660 m³)
Infill Volume: 22.88 ft³ (0.648 m³)



R-7236HC 72" (1830 mm) XL Hollow-Core

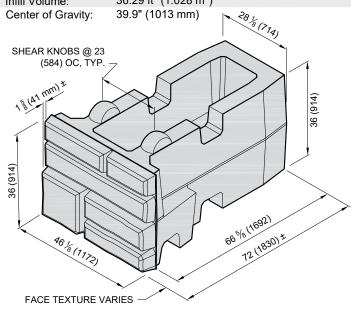
 Face Texture:
 Ledgestone

 Block Weight:
 4160 lb (1890 kg)

 Block Volume:
 29.10 ft³ (0.824 m³)

 Infill Volume:
 36.29 ft³ (1.028 m³)

 Center of Gravity:
 39.9" (1013 mm)



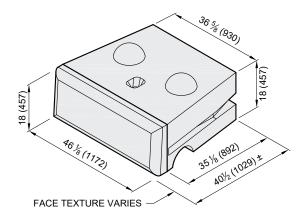
R-9636HC 96" (2440 mm) XL Hollow-Core

Face Texture: Ledgestone 4840 lb (2190 kg) Block Weight: 33.83 ft3 (0.958 m3) Block Volume: 54.63 ft³ (1.547 m³) Infill Volume: 55.3" (1405 mm) Center of Gravity: SHEAR KNOBS @ 23 (914) (584) OC, TYP. 36 (914) 905/8 (2302) 461/8 (1172) FACE TEXTURE VARIES

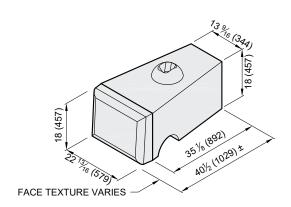
- 1. Units for dimensions are inches (mm), typical unless noted otherwise.
- 2. Block production varies with each licensed Redi-Rock manufacturer. Confirm availability before Specifying or Ordering.
- Center of Gravity is measured from the back of block, excluding stone infill.
- 4. Actual block volumes and weights may vary.
- 5. Weights are based upon a concrete density of 143 lb/ft³ (2291kg/m³).
- Interface Shear knobs are nominally 10" (254mm) diameter by 4" (102 mm) tall.

Block Library

R-419M	41"	R-419HM			
Face Texture:	Cobble / Limestone	Kingstone / Ledgestone	Face Texture:	Cobble / Limestone	Kingstone / Ledgestone
Block Weight:	2320 lb (1050 kg)	2250 lb (1020 kg)	Block Weight:	1030 lb (470 kg)	1000 lb (450 kg)
Block Volume:	16.21 ft ³ (0.46 m ³)	15.72 ft ³ (0.44 m ³)	Block Volume:	7.20 ft ³ (0.20 m ³)	6.96 ft ³ (0.20 m ³)
Center of Gravity:	20.2" (514 mm)	19.7" (500 mm)	Center of Gravity:	21.3" (540 mm)	20.7" (525 mm)

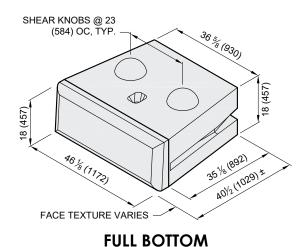


FULL MIDDLE

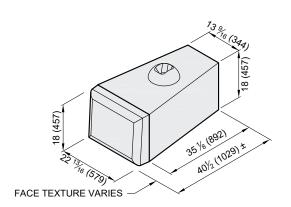


HALF MIDDLE

R-419B	41"	(1030mm) BOTT	OM 9" (230mr	n) SETBACK	R-419HB
Face Texture:	Cobble / Limestone	Kingstone / Ledgestone	Face Texture:	Cobble / Limestone	Kingstone / Ledgestone
Block Weight:	2450 lb (1110 kg)	2380 lb (1080 kg)	Block Weight:	1090 lb (500 kg)	1060 lb (480 kg)
Block Volume:	17.13 ft ³ (0.48 m ³)	16.63 ft ³ (0.47 m ³)	Block Volume:	7.63 ft ³ (0.22 m ³)	7.39 ft ³ (0.21 m ³)
Center of Gravity:	20.6" (523 mm)	20.1" (510 mm)	Center of Gravity:	21.6" (548 mm)	21.0" (534 mm)



- 1. Units for dimensions are inches (mm), typical unless noted otherwise.
- 2. Block production varies with each licensed Redi-Rock manufacturer. Confirm availability before Specifying or Ordering.
- 3. Center of Gravity is measured from the back of block.
- 4. Actual block volumes and weights may vary.

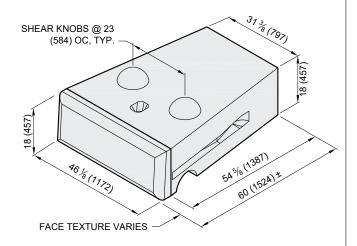


HALF BOTTOM

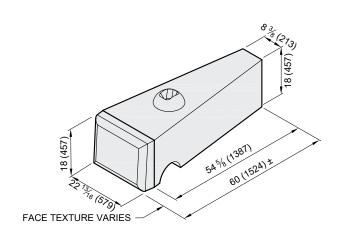
- 5. Weights are based upon a concrete density of 143 lb/ft³ (2291kg/m³).
- 6. Half blocks contain a fork slot on only one side of the block.
- Interface Shear knobs are typically 10" (254mm) diameter by 4" (102 mm) tall.

Block Library

R-609M	60"	(1520mm) MIDD	OLE 9" (230mn	n) SETBACK	R-609HM
Face Texture:	Cobble / Limestone	Kingstone / Ledgestone	Face Texture:	Cobble / Limestone	Kingstone / Ledgestone
Block Weight:	3300 lb (1500 kg)	3230 lb (1460 kg)	Block Weight:	1340 lb (610 kg)	1310 lb (590 kg)
Block Volume:	23.06 ft ³ (0.65 m ³)	22.56 ft ³ (0.64 m ³)	Block Volume:	9.37 ft ³ (0.26 m ³)	9.12 ft ³ (0.26 m ³)
Center of Gravity:	30.9" (785 mm)	30.3" (770 mm)	Center of Gravity:	33.6" (855 mm)	33.0" (839 mm)

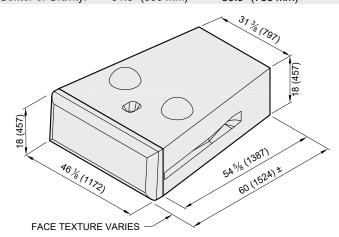


FULL MIDDLE



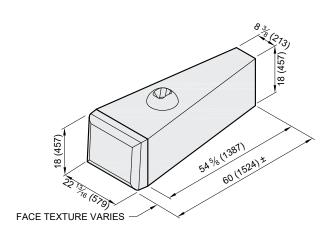
HALF MIDDLE

R-609B	60"	R-609HB			
Face Texture:	Cobble / Limestone	Kingstone / Ledgestone	Face Texture:	Cobble / Limestone	Kingstone / Ledgestone
Block Weight:	3430 lb (1550 kg)	3360 lb (1520 kg)	Block Weight:	1400 lb (640 kg)	1370 lb (620 kg)
Block Volume:	23.97 ft ³ (0.68 m ³)	23.47 ft ³ (0.66 m ³)	Block Volume:	9.80 ft ³ (0.28 m ³)	9.55 ft ³ (0.27 m ³)
Center of Gravity:	31.5" (800 mm)	30.9" (786 mm)	Center of Gravity:	34.2" (869 mm)	33.6" (854 mm)



FULL BOTTOM

- 1. Units for dimensions are inches (mm), typical unless noted otherwise.
- 2. Block production varies with each licensed Redi-Rock manufacturer. Confirm availability before Specifying or Ordering.
- 3. Center of Gravity is measured from the back of block.
- 4. Actual block volumes and weights may vary.



HALF BOTTOM

- 5. Weights are based upon a concrete density of 143 lb/ft³ (2291kg/m³).
- 6. Half blocks contain a fork slot on only one side of the block.
- Interface Shear knobs are typically 10" (254mm) diameter by 4" (102 mm) tall.
- 8. 60" (1520 mm) Blocks are typically used at the bottom of taller walls.

Block Library

R-28PCT 28" (710mm) PC TOP

Face Texture: Cobble / Limestone
Block Weight: 1170 lb (530 kg)
Block Volume: 8.16 ft³ (0.231 m³)
Center of Gravity: 15.3" (388 mm)

Kingstone / Ledgestone 1100 lb (500 kg) 7.66 ft³ (0.217 m³) 14.6" (372 mm)

40(1016) 90(17172) 9

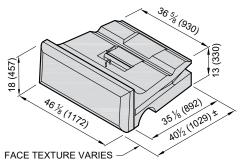
R-41PCT 41" (1030mm) PC TOP

 Face Texture:
 Cobble / Limestone
 Kingstone / Ledgestone

 Block Weight:
 1630 lb (740 kg)
 1560 lb (710 kg)

 Block Volume:
 11.38 ft³ (0.32 m³)
 10.88 ft³ (0.31 m³)

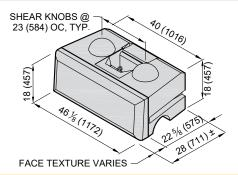
 Center of Gravity:
 21.8" (554 mm)
 21.1" (536 mm)



R-28PCM 28" (710mm) PC MIDDLE

Face Texture: Cobble / Limestone
Block Weight: 1520 lb (690 kg)
Block Volume: 10.62 ft³ (0.301 m³)
Center of Gravity: 14.2" (360 mm)

Kingstone / Ledgestone 1450 lb (660 kg) 10.12 ft³ (0.287 m³) 13.6" (346 mm)



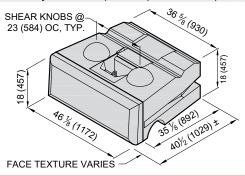
R-41PCM 41" (1030mm) PC MIDDLE

 Face Texture:
 Cobble / Limestone
 Kingstone / Ledgestone

 Block Weight:
 2170 lb (990 kg)
 2100 lb (950 kg)

 Block Volume:
 15.2 ft³ (0.43 m³)
 14.69 ft³ (0.42 m³)

 Center of Gravity:
 20.6" (522 mm)
 20.0" (508 mm)



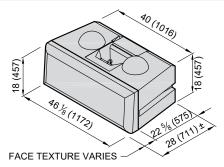
R-28PCB 28" (710mm) PC BOTTOM

 Face Texture:
 Cobble / Limestone
 Kingstone / Ledgestone

 Block Weight:
 1620 lb (740 kg)
 1550 lb (700 kg)

 Block Volume:
 11.34 ft³ (0.321 m³)
 10.85 ft³ (0.307 m³)

 Center of Gravity:
 14.2" (362 mm)
 13.7" (349 mm)



- Units for dimensions are inches (mm), typical unless noted otherwise.
 Block production varies with each licensed Redi-Rock manufacturer.
 Confirm availability before Specifying or Ordering.
- 3. Center of Gravity is measured from the back of block.
- Actual block volumes and weights may vary.

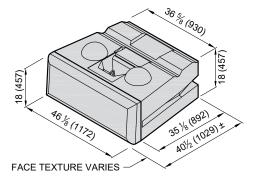
R-41PCB 41" (1030mm) PC BOTTOM

 Face Texture:
 Cobble / Limestone
 Kingstone / Ledgestone

 Block Weight:
 2280 lb (1030 kg)
 2210 lb (1000 kg)

 Block Volume:
 15.92 ft³ (0.45 m³)
 15.42 ft³ (0.44 m³)

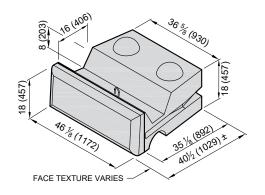
 Center of Gravity:
 20.2" (514mm)
 19.7" (501mm)

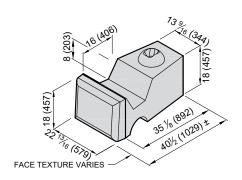


- 5. Weights are based upon a concrete density of 143 lb/ft³ (2291kg/m³).
- Blocks contain a vertical slot for a 12" (300 mm) strip of geogrid soil reinforcement.
- Interface Shear knobs are typically 10" (254mm) diameter by 4" (102 mm) tall. Smaller knob diameters are available.

Block Library

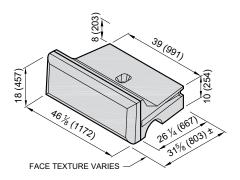
R-41PL 41" (1030mm) PLANTER R-41HPL 41" (1030mm) HALF PLANTER Face Texture: Cobble / Limestone Kingstone / Ledgestone Face Texture: Cobble / Limestone Kingstone / Ledgestone 2010 lb (910 kg) 1930 lb (880 kg) 880 lb (400 kg) 840 lb (380 kg) **Block Weight: Block Weight:** 14.02 ft³ (0.40 m³) 13.53 ft³ (0.38 m³) 6.14 ft³ (0.17 m³) 5.89 ft³ (0.17 m³) Block Volume: Block Volume: 18.4" (468 mm) 20.2" (513 mm) 19.5" (495 mm) Center of Gravity: 19.1" (485 mm) Center of Gravity:



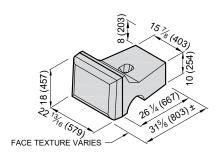


R-MT MOD	IFIED TOP		R-MHT MO	DIFIED HALF 1	ГОР
Face Texture:	Cobble / Limestone	Kingstone / Ledgestone	Face Texture:	Cobble / Limestone	Kingstone / Ledgestone
Block Weight:	1200 lb (540 kg)	1130 lb (510 kg)	Block Weight:	710 lb (320 kg)	640 lb (290 kg)
Block Volume:	8.38 ft ³ (0.24 m ³)	7.88 ft ³ (0.22 m ³)	Block Volume:	4.95 ft ³ (0.14 m ³)	4.45 ft ³ (0.13 m ³)
Center of Gravity:	17.9" (455 mm)	17.2" (438 mm)	Center of Gravity:	20.7" (527 mm)	19.8" (504 mm)
		•			

SPECIALITY BLOCK



SPECIALITY BLOCK



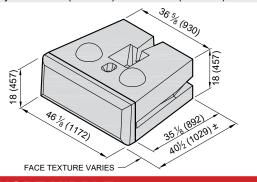
- 1. Units for dimensions are inches (mm), typical unless noted otherwise.
- Block production varies with each licensed Redi-Rock manufacturer. Confirm availability before Specifying or Ordering.
- 3. Center of Gravity is measured from the back of block.
- 4. Actual block volumes and weights may vary.

- 5. Weights are based upon a concrete density of 143 lb/ft³ (2291kg/m³).
- 6. Half blocks contain a fork slot on only one side of the block.
- Interface Shear knobs are typically 10" (254 mm) diameter by 4" (102 mm) tall.

Block Library

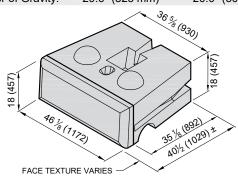
R-AB ANCHOR BOTTOM

Face Texture: Cobble / Limestone Kingstone / Ledgestone 2370 lb (1070 kg) 2290 lb (1040 kg) **Block Weight:** 16.54 ft³ (0.47 m³) 16.04 ft³ (0.45 m³) Block Volume: 20.4" (519 mm) Center of Gravity: 21.0" (533 mm)



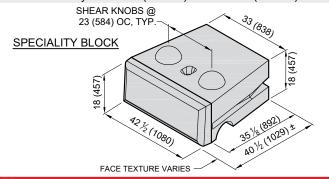
ANCHOR MIDDLE R-AM

Face Texture: Cobble / Limestone Kingstone / Ledgestone 2240 lb (1010 kg) 2160 lb (980 kg) **Block Weight:** 15.63 ft³ (0.44 m³) 15.13 ft³ (0.43 m³) Block Volume: 20.0" (509 mm) Center of Gravity: 20.6" (523 mm)



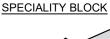
R-SM SHORT MIDDLE

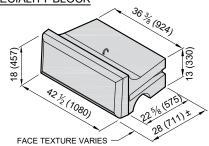
Face Texture: Cobble / Limestone Kingstone / Ledgestone **Block Weight:** 2140 lb (970 kg) 2080 lb (940 kg) 14.95 ft³ (0.42 m³) 14.51 ft³ (0.41 m³) Block Volume: 19.2" (487mm) Center of Gravity: 19.7" (499mm)



R-ST SHORT TOP

Face Texture: Cobble / Limestone Kingstone / Ledgestone Block Weight: 1110 lb (500 kg) 1050 lb (480 kg) 7.77 ft³ (0.22 m³) 7.33 ft³ (0.21 m³) Block Volume: Center of Gravity: 13.7" (349mm) 13.2" (336mm)





R-419SM 9" (230mm) SETBACK SHORT MID

Cobble / Limestone Kingstone / Ledgestone Face Texture: Block Weight: 1280 lb (580 kg) 1240 lb (560 kg) Block Volume: 8.96 ft3 (0.25 m3) 8.66 ft³ (0.24 m³) Center of Gravity: 20.0" (507mm) 19.5" (494mm)

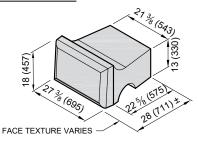
R-419ST 9" (230mm) SETBACK SHORT TOP

Cobble / Limestone Kingstone / Ledgestone Face Texture: Block Weight: 710 lb (320 kg) 660 lb (300 kg) 4.64 ft³ (0.13 m³) 4.94 ft³ (0.14 m³) Block Volume: Center of Gravity: 13.9" (352mm) 13.3" (339mm)

SPECIALITY BLOCK 35/8 (892) 40/2(1029)± FACE TEXTURE VARIES

- 1. Units for dimensions are inches (mm), typical unless noted otherwise.
- 2. Block production varies with each licensed Redi-Rock manufacturer. Confirm availability before Specifying or Ordering
- 3. Center of Gravity is measured from the back of block.
- 4. Actual block volumes and weights may vary.

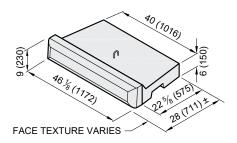
SPECIALITY BLOCK

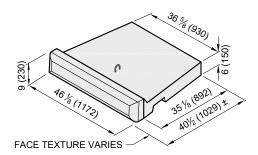


- 5. Weights are based upon a concrete density of 143 lb/ft³ (2291kg/m³).
- 6. 27" (695) wide blocks contain a fork slot on only one side of the block. These are speciality blocks and may have limited availability and is only used in double 90 degree corner applications.
- 7. Interface Shear knobs are typically 10" (254mm) diameter by 4" (102 mm) tall. Smaller knob diameters are available.

Block Library

R-28SDT		9" (230 mm) S	TEPDOWN TOP		R-41SDT
Face Texture:	Cobble / Limestone	Kingstone / Ledgestone	Face Texture:	Cobble / Limestone	Kingstone / Ledgestone
Block Weight:	600 lb (270 kg)	500 lb (230 kg)	Block Weight:	840 lb (380 kg)	740 lb (340 kg)
Block Volume:	4.2 ft ³ (0.12 m ³)	3.4 ft ³ (0.10 m ³)	Block Volume:	5.9 ft ³ (0.17 m ³)	5.1 ft ³ (0.14 m ³)





^{1.} Units for dimensions are inches (mm), typical unless noted otherwise.

^{2.} Block production varies with each licensed Redi-Rock manufacturer. Confirm availability before Specifying or Ordering.

^{3.} Architectural faces on the blocks have varying texture.

^{4.} Actual block volumes and weights may vary.
5. Weights are based upon a concrete density of 143 lb/ft³ (2291 kg/m³).

Block Library

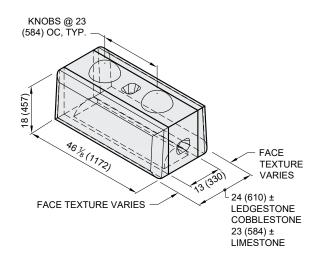
F-SM STRAIGHT MIDDLE

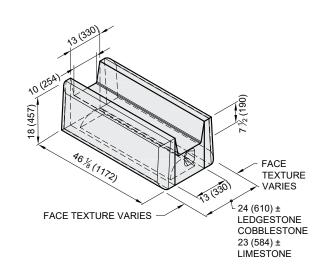
Face Texture: Cobble / Limestone **Block Weight:** 1410 lb (640 kg) 9.84 ft³ (0.279 m³) Block Volume:

Kingstone / Ledgestone 1260 lb (570 kg) 8.84 ft³ (0.250 m³)

STRAIGHT GARDEN TOP

Face Texture: Cobble / Limestone Kingstone / Ledgestone 1050 lb (480 kg) 910 lb (410 kg) **Block Weight:** 7.35 ft³ (0.208 m³) 6.35 ft³ (0.180 m³) Block Volume:





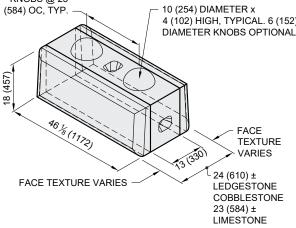
F-SB STRAIGHT BOTTOM

Cobble / Limestone Kingstone / Ledgestone Face Texture: Block Weight: 1520 lb (690 kg) 1380 lb (630 kg) Block Volume: 10.65 ft³ (0.302 m³) 9.66 ft³ (0.273 m³)

KNOBS @ 23 (584) OC, TYP. 10 (254) DIAMETER x 4 (102) HIGH, TYPICAL. 6 (152) DIAMETER KNOBS OPTIONAL (457)461/8 (1172) **FACE** TEXTURE VARIES 24 (610) ± **FACE TEXTURE VARIES** LEDGESTONE COBBLESTONE 23 (584) ± LIMESTONE

F-ST STRAIGHT TOP

Face Texture: Cobble / Limestone Kingstone / Ledgestone Block Weight: 1380 lb (620 kg) 1230 lb (560 kg) 9.61 ft³ (0.272 m³) 8.62 ft³ (0.244 m³) **Block Volume:**



- LIFTING INSERT OR TEXTURED TOP SURFACE, OPTIONAL 46 1 (1172) FACE **TEXTURE** VARIES 24 (610) ± FACE TEXTURE VARIES LEDGESTONE COBBLESTONE 23 (584) ± LIMESTONE
- 1. Units for dimensions are inches (mm), typical unless noted otherwise.
- 2. Block production varies with each licensed Redi-Rock manufacturer. Confirm availability before Specifying or Ordering
- 3. Architectural faces on the blocks have varying texture.
- 4. Actual block volumes and weights may vary.

- 5. Weights are based upon a concrete density of 143 lb/ft³ (2291 kg/m³).
- 6. 6" (152 mm) diameter vertical semi-clyindrical voids at the ends of the block for mechanical tie-down are available, refer to Force Protection blocks for additional information.
- 7. Knobs are typically 10" (254mm) diameter by 4" (102 mm) tall. Smaller knobs are available.

Block Volume:

Block Library

F-VM VARIABLE RADIUS MIDDLE

Face Texture: Cobble / Limestone K Block Weight: 1270 lb (570 kg) 1

8.86 ft³ (0.251 m³)

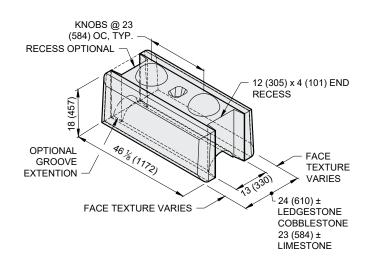
Kingstone / Ledgestone 1120 lb (510 kg) 7.86 ft³ (0.223 m³)

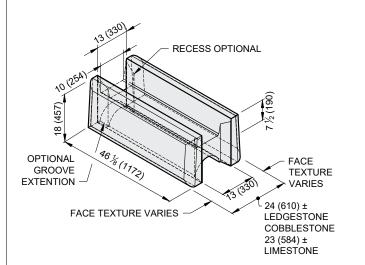
F-VG VARIABLE RADIUS GARDEN TOP

 Face Texture:
 Cobble / Limestone
 Kingstone / Ledgestone

 Block Weight:
 970 lb (440 kg)
 820 lb (370 kg)

 Block Volume:
 6.76 ft³ (0.191 m³)
 5.76 ft³ (0.163 m³)





F-VB VARIABLE RADIUS BOTTOM

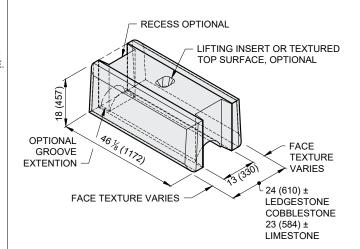
Face Texture: Cobble / Limestone Kingstone / Ledgestone Block Weight: 1380 lb (630 kg) 1240 lb (560 kg) Block Volume: 9.65 ft³ (0.273 m³) 8.66 ft³ (0.245 m³)

KNOBS @ 23 (584) OC, TYP. **RECESS OPTIONAL** 10 (254) DIAMETER x 4 (102) HIGH, TYPICAL. 6 (152) DIAMÉTER KNOBS AVAILABLE. 46 1 (1172) FACE TEXTURE **VARIES** 24 (610) ± **FACE TEXTURE VARIES** LEDGESTONE COBBLESTONE 23 (584) ± LIMESTONE

- 1. Units for dimensions are inches (mm), typical unless noted otherwise.
- Block production varies with each licensed Redi-Rock manufacturer. Confirm availability before Specifying or Ordering.
- 3. Variable radius feature can be cast on only one end, coordinate.

F-VT VARIABLE RADIUS TOP

Face Texture: Cobble / Limestone Kingstone / Ledgestone
Block Weight: 1240 lb (560 kg) 1090 lb (500 kg)
Block Volume: 8.63 ft³ (0.244 m³) 7.64 ft³ (0.216 m³)



- 4. Architectural faces on the blocks have varying texture.
- 5. Actual block volumes and weights may vary.
- 6. Weights are based upon a concrete density of 143 lb/ft³ (2291 kg/m³).
- Knobs are typically 10" (254 mm) diameter by 4" (102 mm) tall.
 Smaller knobs are available.

Block Library

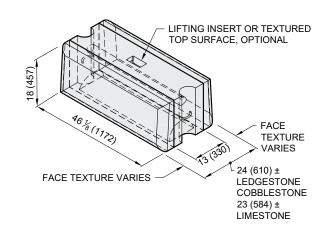
F-FM FORCE PROTECTION MIDDLE

Face Texture: Cobble / Limestone Kingstone / Ledgestone Block Weight: 1350 lb (610 kg) 1200 lb (550 kg) Block Volume: 9.41 ft³ (0.267 m³) 8.42 ft³ (0.238 m³)

KNOBS @ 23 (584) OC, TYP. 6 (152) DIAMETER x 18 (457) TÀLL RECESS EACH END CAST-IN #4 (#13) REBAR HOOK EACH END 461/8 (1172) **FACE TEXTURE** VARIES 24 (610) ± FACE TEXTURE VARIES LEDGESTONE COBBLESTONE 23 (584) ± LIMESTONE

F-FT FORCE PROTECTION TOP

Face Texture:	Cobble / Limestone	Kingstone / Ledgestone
Block Weight:	\ 0,	1170 lb (530 kg)
Block Volume:	9.19 ft ³ (0.260 m ³)	8.19 ft ³ (0.232 m ³)

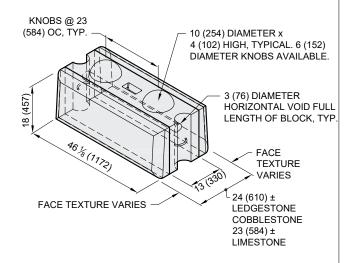


F-FB FORCE PROTECTION BOTTOM

 Face Texture:
 Cobble / Limestone
 Kingstone / Ledgestone

 Block Weight:
 1460 lb (660 kg)
 1320 lb (600 kg)

 Block Volume:
 10.23 ft³ (0.290 m³)
 9.23 ft³ (0.261 m³)



- 1. Units for dimensions are inches (mm), typical unless noted otherwise.
- Block production varies with each licensed Redi-Rock manufacturer. Confirm availability before Specifying or Ordering.
- 3. Architectural faces on the blocks have varying texture.
- 4. Actual block volumes and weights may vary.
- 5. Weights are based upon a concrete density of 143 lb/ft³ (2291 kg/m³).
- Knobs are typically 10" (254mm) diameter by 4" (102 mm) tall.
 Smaller knobs are available.

Block Library

F-CM CORNER MIDDLE

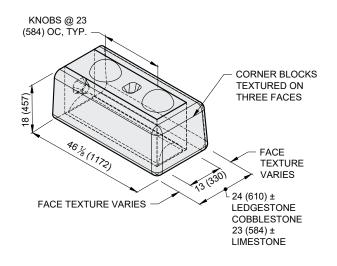
Face Texture: Cobble /
Block Weight: 1370 lb (i)
Block Volume: 9.6 ft³ (0.

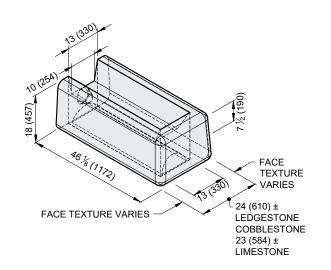
Cobble / Limestone Kingstone / Ledgestone 1370 lb (620 kg) 1360 lb (620 kg) 9.6 ft³ (0.27m³) 9.5 ft³ (0.27m³)

F-CG CORNER GARDEN TOP

Face Texture:
Block Weight:
Block Volume:

Cobble / Limestone 1070 lb (480 kg) 7.5 ft³ (0.21m³) Kingstone / Ledgestone 1060 lb (480 kg) 7.4 ft³ (0.21m³)





F-CB CORNER BOTTOM

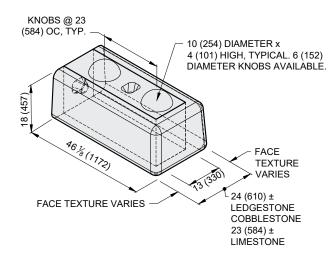
 Face Texture:
 Cobble / Limestone
 Kingstone / Ledgestone

 Block Weight:
 1490 lb (680 kg)
 1480 lb (670 kg)

 Block Volume:
 10.4 ft³ (0.30m³)
 10.3 ft³ (0.29m³)

F-CT CORNER TOP

Face Texture: Cobble / Limestone Kingstone / Ledgestone
Block Weight: 1340 lb (610 kg) 1330 lb (600 kg)
Block Volume: 9.4 ft³ (0.26m³) 9.3 ft³ (0.26m³)



- LIFTING INSERT OR TEXTURED TOP SURFACE, OPTIONAL

 FACE TEXTURE VARIES

 FACE TEXTURE VARIES

 24 (610) ±

 LEDGESTONE

 COBBLESTONE

 23 (584) ±

 LIMESTONE
- 1. Units for dimensions are inches (mm), typical unless noted otherwise.
- Block production varies with each licensed Redi-Rock manufacturer. Confirm availability before Specifying or Ordering.
- 3. Architectural faces on the blocks have varying texture.
- 4. Actual block volumes and weights may vary.
- 5. Weights are based upon a concrete density of 143 lb/ft³ (2291 kg/m³).
- Knobs are typically 10" (254mm) diameter by 4" (102 mm) tall. Smaller knobs are available.

Block Volume:

Block Library

F-HCM HALF CORNER MIDDLE

Cobble / Limestone Face Texture: 660 lb (300 kg) **Block Weight:**

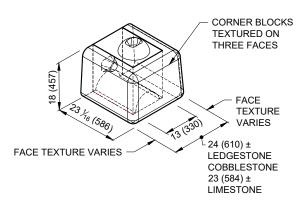
4.6 ft³ (0.13m³)

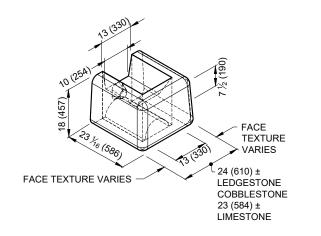
Kingstone / Ledgestone 650 lb (300 kg)

4.6 ft³ (0.13m³)

F-HCG HALF CORNER GARDEN TOP

Cobble / Limestone Kingstone / Ledgestone Face Texture: 530 lb (240 kg) **Block Weight:** 530 lb (240 kg) 3.7 ft³ (0.11m³) Block Volume: 3.7 ft³ (0.10m³)



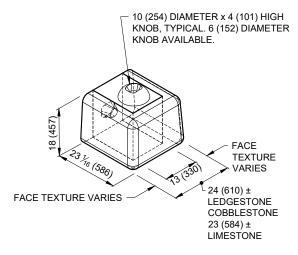


F-HCB HALF CORNER BOTTOM

Face Texture: Cobble / Limestone Kingstone / Ledgestone **Block Weight:** 710 lb (320 kg) 700 lb (320 kg) 5.0 ft³ (0.14m³) 4.9 ft³ (0.14m³) Block Volume:

F-HCT HALF CORNER TOP

Face Texture: Cobble / Limestone Kingstone / Ledgestone Block Weight: 640 lb (290 kg) 630 lb (290 kg) 4.5 ft³ (0.13m³) 4.4 ft³ (0.13m³) Block Volume:

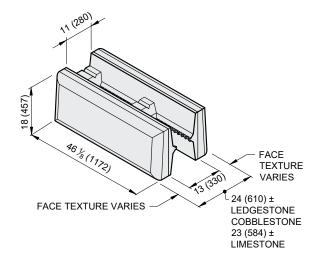


- LIFTING INSERT OR TEXTURED TOP SURFACE, OPTIONAL FACE 23 _{1/6} (5₈₆₎ **TEXTURE** VARIES 24 (610) ± FACE TEXTURE VARIES LEDGESTONE COBBLESTONE 23 (584) ± LIMESTONE
- 1. Units for dimensions are inches (mm), typical unless noted otherwise.
- 2. Block production varies with each licensed Redi-Rock manufacturer. Confirm availability before Specifying or Ordering.
- 3. Architectural faces on the blocks have varying texture.
- 4. Actual block volumes and weights may vary.
- 5. Weights are based upon a concrete density of 143 lb/ft³ (2291 kg/m³).
- 6. Knobs are typically 10" (254mm) diameter by 4" (102 mm) tall. Smaller knobs are available.

Block Library

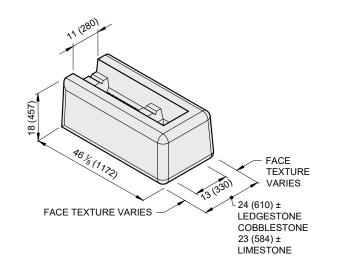
F-HC HOLLOW-CORE

Face Texture: Cobble / Limestone Kingstone / Ledgestone Block Weight: 910 lb (410 kg) 770 lb (350 kg) Block Volume: 6.38 ft³ (0.181 m³) 5.38 ft³ (0.152 m³) Infill Volume: 4.09 ft³ (0.116 m³)



F-CHC CORNER HOLLOW-CORE

Face Texture:	Cobble / Limestone	Kingstone / Ledgestone
Block Weight:	1000 lb (460 kg)	970 lb (440 kg)
Block Volume:	7.01 ft ³ (0.198 m ³)	6.80 ft ³ (0.192 m ³)
Infill Volume:	3.37 ft ³ (0).095 m ³)



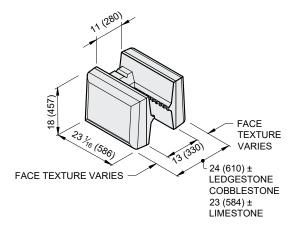
F-HHC HALF HOLLOW-CORE

 Face Texture:
 Cobble / Limestone
 Kingstone / Ledgestone

 Block Weight:
 460 lb (210 kg)
 390 lb (180 kg)

 Block Volume:
 3.19 ft³ (0.090 m³)
 2.69 ft³ (0.076 m³)

 Infill Volume:
 2.04 ft³ (0.058 m³)



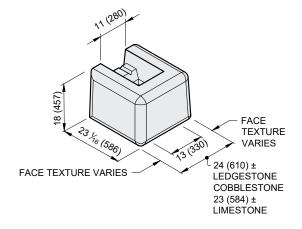
F-HCHC HALF CORNER HOLLOW-CORE

 Face Texture:
 Cobble / Limestone
 Kingstone / Ledgestone

 Block Weight:
 550 lb (250 kg)
 510 lb (230 kg)

 Block Volume:
 3.81 ft³ (0.108 m³)
 3.53 ft³ (0.100 m³)

 Infill Volume:
 1.31 ft³ (0.037 m³)



- 1. Units for dimensions are inches (mm), typical unless noted otherwise.
- 2. Confirm block production with licensed Redi-Rock manufacturer.
- 3. Architectural faces on the blocks have varying texture.
- 4. Average block weights shown. Actual block volumes and weights may vary.
- 5. Weights are based upon a concrete density of 143 lb/ft³ (2291 kg/m³).

Face Texture:

Block Weight:

Block Volume:

Block Library

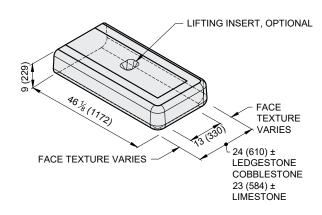
F-9SC 9" (230) STEPDOWN CORNER

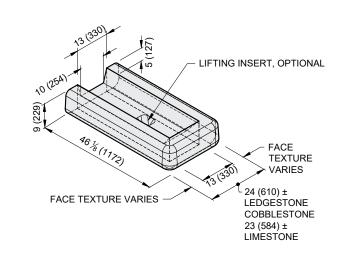
Cobble / Limestone Kingstone / Ledgestone 740 lb (340 kg) 5.17 ft³ (0.146 m³)

660 lb (300 kg) 4.60 ft³ (0.130 m³)

(230) STEPDOWN GARDEN F-9SG

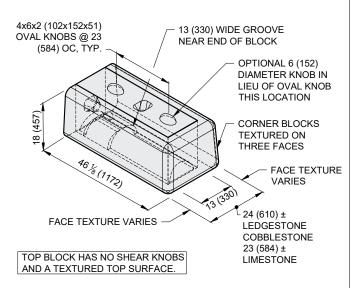
Cobble / Limestone Kingstone / Ledgestone Face Texture: **Block Weight:** 550 lb (250 kg) 470 lb (210 kg) 3.86 ft³ (0.109 m³) 3.30 ft³ (0.093 m³) Block Volume:





F-90C 90 DEGREE CORNER

Face Texture: Cobble / Limestone Kingstone / Ledgestone Block Weight: 1330 lb (600 kg) 1320 lb (600 kg) Block Volume: 9.3 ft³ (0.26m³) 9.2 ft³ (0.26m³)



- 1. Units for dimensions are inches (mm), typical unless noted otherwise.
- 2. Block production varies with each licensed Redi-Rock manufacturer. Confirm availability before Specifying or Ordering.
- 3. Architectural faces on the blocks have varying texture.
- 4. Actual block volumes and weights may vary.
- 5. Weights are based upon a concrete density of 143 lb/ft³ (2291 kg/m³).

ACCESSORIES (CAP AND STEP BLOCKS)

Block Library

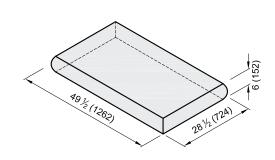
A-2SC TWO-SIDED CAP

Block Weight: 630 lb (290 kg)
Block Volume: 4.42 ft³ (0.125 m³)

NO FACE TEXTURE NO FACE TEXTURE NO FACE TEXTURE

A-4SC FOUR-SIDED CAP

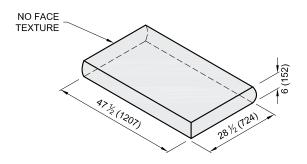
Block Weight: 670 lb (300 kg)
Block Volume: 4.65 ft³ (0.132 m³)

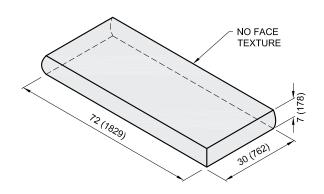


A-3SC THREE-SIDED CAP

Block Weight: 660 lb (300 kg)
Block Volume: 4.59 ft³ (0.130 m³)

300 kg) Block Weight: 1,230 lb (560 kg) (0.130 m³) Block Volume: 8.58 ft³ (0.243 m³)





A-3S72 THREE-SIDED STEP 72"

- 1. Units for dimensions are inches (mm), typical unless noted otherwise.
- 2. Block production varies with each licensed Redi-Rock manufacturer. Confirm availability before Specifying or Ordering.
- 3. Actual block volumes and weights may vary.
- 4. Weights are based upon a concrete density of 143 lb/ft³ (2291 kg/m³).

ACCESSORIES (CAP AND STEP BLOCKS)

Block Library

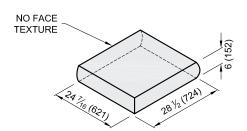
A-3S48 THREE-SIDED STEP 48"

Block Weight: 690 lb (313 kg) Block Volume: 4.82 ft³ (0.136 m³)

NO FACE **TEXTURE** 26 (660)

A-3SHC

Block Weight: 335 lb (150 kg) 2.35 ft³ (0.066 m³) Block Volume:



- 1. Units for dimensions are inches (mm), typical unless noted otherwise.
- 2. Block production varies with each licensed Redi-Rock manufacturer. Confirm availability before Specifying or Ordering.
- 3. Actual block volumes and weights may vary.
 4. Weights are based upon a concrete density of 143 lb/ft³ (2291 kg/m³).

ACCESSORIES (COLUMN BLOCKS)

Block Library

A-COL8 COLUMN - 8" (203mm) CORE

A-COL4 COLUMN - 4" (102mm) CORE

Block Weight:

810 lb (370 kg)

730 lb (330 kg) 5.1 ft³ (0.14 m³)

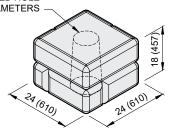
Block Volume:

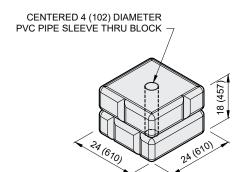
5.6 ft³ (0.16 m³)



Block Weight:

Block Volume:



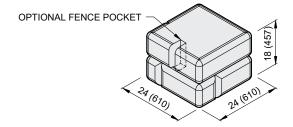


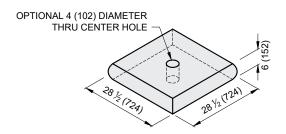
A-COLS **COLUMN - SOLID CORE**

830 lb (380 kg) Block Weight: Block Volume: 5.8 ft³ (0.16 m³)

A-CC COLUMN CAP

Block Weight: 390 lb (180 kg) Block Volume: 2.7 ft³ (0.08 m³)





- 1. Units for dimensions are inches (mm), typical unless noted otherwise.
- 2. Block production varies with each licensed Redi-Rock manufacturer. Confirm availability before Specifying or Ordering.
- 3. Actual block volumes and weights may vary.

- 4. Weights are based upon a concrete density of 143 lb/ft³ (2291 kg/m³).
- 5. Weight and volume ranges represents the blocks with the maximum hole size shown and with no hole.
- 6. Optional fence rail pockets available upon request. Typical pocket size is: 2 (50) wide x 5 (130) deep x 9 (230) tall.